



SAIPPA SEMINAR – June 2016

Clearwater Mall Embedded Generation

DeVilliers Botha

REIPP vs Embedded Generation



REIPP	SSEG
Grid Access	REFIT
Off-Taker Bankability	Design & Commercial Considerations
Permanence Secured	Risk of Expansion to Property
Remoteness	Space Limitation
Financial Operations	Engineering Operations
Competitive Bidding, EIA, Local Content	Regulatory Compliance / Uncertainty
	SSEG Rules; NRS097-2; SANS 10142-3;

Background on Solareff



- South African based Solar Photovoltaic Specialist
- Serving on SAPVIA Grid Access and Embedded Generation Subcommittees
- Specialist speaker and panel member at various internationally attended Renewable Energy Conferences
- Subsidiary of Pinnacle Holdings Ltd







Professional Key Staff



- Pr. Eng. Engineers university graduated with Masters degrees
- Project Managers most qualified and experienced in the industry
- Master Electricians
- Support teams
- Compliance, Legal and Financial support
- Installation teams 10 qualified teams for national deployment



Installed Capacity



Solareff focusses on Rooftop and (smaller scale) Ground Mounted solutions 6.07 MWp total operational Rooftop installations (Grid Tied and -Interactive) Recent projects include:

1,5MWp Clearwater Mall for Hyprop Group (largest in Africa) 510kWp Denlyn Mall for Safari Group (Rooftop) 300kWp Thaba Tholo (Ground mount) 300kWp Rossgro (Ground mount) 255kWp Alpha Plast (Rooftop) 200kWp Hentha Industrial Park (Rooftop) 120kWp Smollan (Rooftop PPA) 90kWp Netcare 911 Midrand (Rooftop) 91kWp Attacg's Novartis building (Rooftop) 60kWp Wika Industries (Rooftop)

Current Projects



Largest rooftop installation in the Southern Hemisphere – Mall of Africa 4,755MWp



Other major projects

Woolworths - 1MWp

East Rand Mall - 930kWp

Senwes - 753kWp

Medicross - 650kWp

Greenstone Mall - 630kWp

Numerous projects under 500kWp



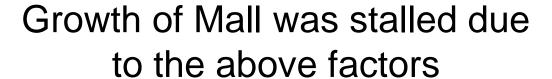


City Power Constraints @ Clearwater





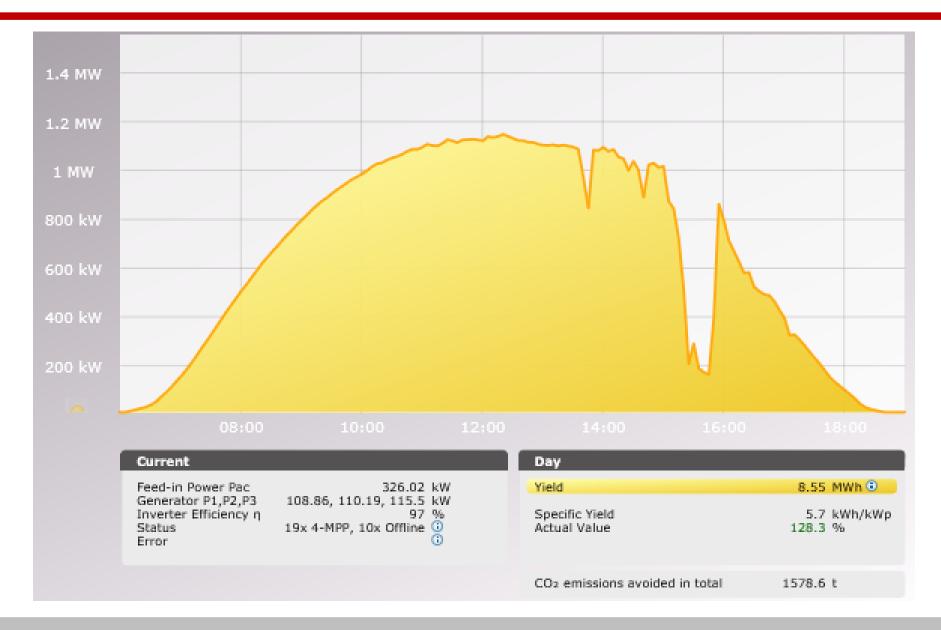
- Limited supply to the site of 7MW
- Surrounding area expanding rapidly
- Infrastructure limitations



Embedded Generation was the solution!

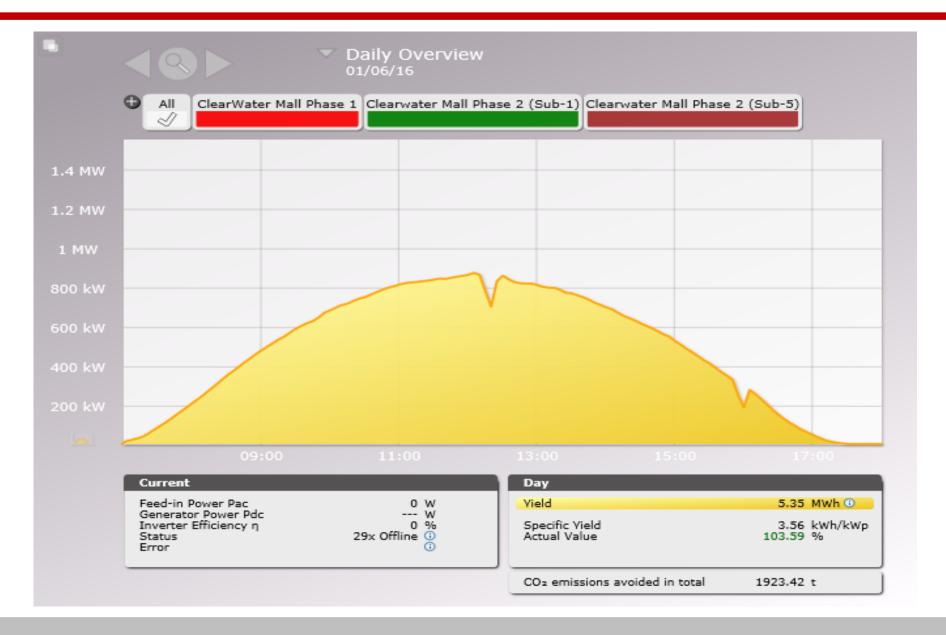
Air-Conditioning Load Match





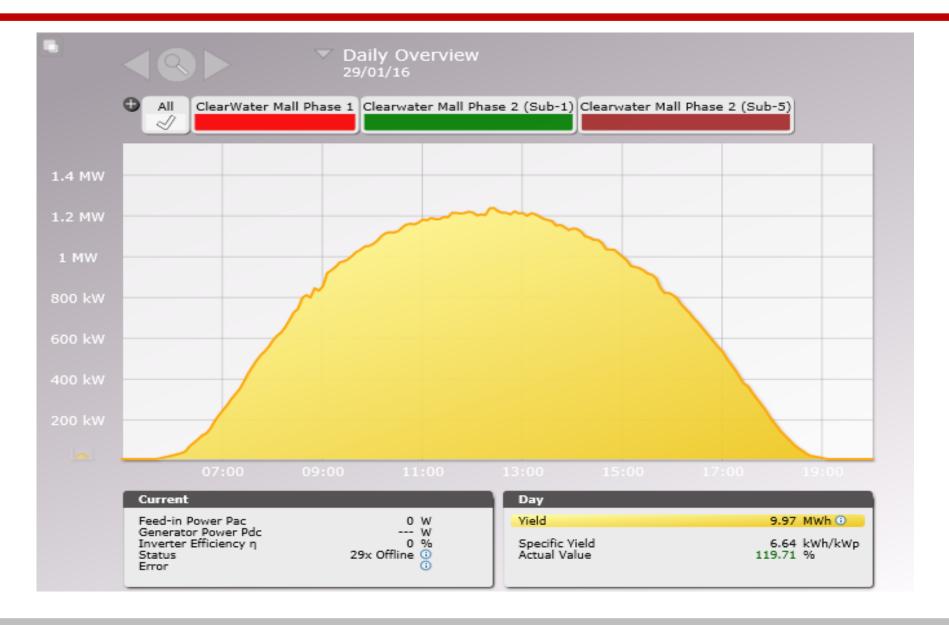
Winter Generation





Summer Generation





Design Considerations for SSEG



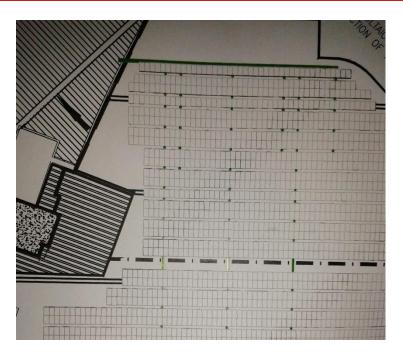
- Roof angle structure vs parallel to roof
- Overall loading spread of phases 1, 2 and 3
- Generator integration
- Loadshedding and anti-islanding
- Power production guarantees and impact of loadshedding
- Permanence of building / structure shading challenges
- Construction in live public spaces Health & Safety, Public Liability
- NERSA requirements licensing ("own use" principle)
- Engineering & project management skills



Planning for Renewable Energy



- Substation location and layouts
- Regulatory aspects Grid connection, FIT
- Generation profile limited to match to consumption profile – TOU tariffs – generation not at fixed beneficial tariff
- Excess generation and weekend use
- Energy Saving vs "Bricks & Mortar" expansion
 - Rates & Taxes; Management;
 Services






Clearwater Mall System Data



- Installed Capacity: 1.5MWp / 1.447MW(AC)
- 3 Systems of 500kWp each
- Connected to 3 different subs at Mall which in turn connects to the MV ring
- 12,000m²
- Parallel to Roof 100mm from structure
- Non-penetrative roof clamps
- Phase 1 500kWp Nov 2014
- Phase 2 1MWp Aug 2015
- Expected payback = 4.25 years (No demand (KVA) saving)
- Diesel Generator integrated







SSEG Market Expansion



- ✓ Attractive finance solutions
- ✓ Clear regulatory framework
- ✓ Financial model to secure municipalities (PPA may only be for 3 years)



Questions





info@solareff.co.za

www.solareff.co.za